# MY WAY, FAVARO YACHT mt 23,20



# My Way, Favaro Yacht

My Way is an elegant and refined 23,20 meters vessel, built by Favaro Yacht and launched in 2015. She boasts elegant and refined walnut wood interior, large lounge with circular leather sofa, wide dining area with chairs and comfortable seat, separate galley. She features 3 comfortable and wide suites and can accommodate up to 6 guests. Very flexible base East/West Med

**Interiors**: All areas on board are rationally managed, both exteriors and interiors. Wide salon with comfortable sofa and dining table for 6/8 guests; Tv-Lcd 50" available in saloon and in the dining area. air conditioning and wi-fi connection throughout the yacht.

Lower deck: Master suite with double bed and ensuite toilet, 45" TV LCD and hifi system. VIP suite with double bed and ensuite toilet, 45" TV LCD and hifi system. Guests twin suite with separate berths, ensuite head and 35" TV LCD, hifi system. Each toilet has separate shower with chromo-therapy Separate galley and independent crew quarter for 3 members.

**Exteriors:** Large outdoor spaces with sunbathing area on the flying bridge offering comfortable sunbeds and 3 chaise-longue, dining table for 10 guests with C shaped sofa/settee, bar, fridge and barbecue; 3 versatile poufs can be sun mattresses and armchairs. Astern a spacious cockpit features a very wide sunbed for up to 6 guests. The astern hydraulic platform is easily accessible from the cockpit; this amazing optional is very comfortable to lift up tender, watertoys and .... Guests if needed.

The characteristic style of the boats from which My Way draws inspiration, expresses itself most clearly in the round shapes of the superstructure and the stern. Several details in wood and metal give greater character to this exclusive boat.



# 6 Guests Crew of 3

# My Way, Favaro Yacht

#### **SPECIFICATIONS**

Lenght mt 23,20 Beam mt 5,75 Draft mt 1,50 Builder: Favaro Yacht Engines: JOHN DEERE 2 x 280 KW Generators: WHISPER 2 (20 KW + 16 KW) Cruising speed: 10 kn Max Speed: 12 kn Year 2015 Fuel Consumption 80 lt/h at 10 kn cruising

#### ACCOMODATION

Master suite with double bed and ensuite toilet, 45" TV LCD and hifi system. VIP suite with double bed and ensuite toilet, 45" TV LCD and hifi system. Guests twin suite with separate berths, ensuite head and 35" TV LCD , hifi system. Each toilet has separate shower Separate galley and independent crew quarter for 3 members.

#### EQUIPMENT

Several equipment available on board. Full navigation instruments: Simrad VHF, 2 Whisper Generators (20 KW + 16 KW), Stabilisers underway. Air conditioning and Wi-fi connection on board. Tv-Lcd 50" available in saloon and in the dining area. The Owner Suite and the Vip Cabin are provided with Tv-Lcd 45", while the Guest Cabins are equipped with Tv-Lcd 35". Sonos Sound-System and Karaoke system

#### WATER SPORTS

4.40 mt tender with 40 hp engine Seadoo waverunner 90 hp 2 seats water ski several inflatables snorkeling equipment Hobie stand up pedalboard SEABOB Opacmare Transformer ZERO SPEED STABILIZERS X-RAY camera

### Side view



# **Forward view**



# **Top view**



## **Astern view**



## **Stern Particular**



# **Opacmare Transformer**





# **Top deck**



# **Upper Deck**



# **Upper Deck further view**



# **Al fresco Dining**



# **Stern Sundeck**



#### **Particular**




# **Cockpit stair to top deck**











# **Deck as seen from inside**



# **Salon full view**




#### **Sofas**



# **Dining table**



# Salon





# **Table set for breakfast**



### **Breakfast – flowers&food**



# Wheelhouse



# **Owner's suite**



# **Owner's suite further**



## **Owner's suite**



# **Owner's suite small desk**



## **Ensuite toilet**



# **VIP** suite




# **VIP** suite frontal view



# **Twin suite**



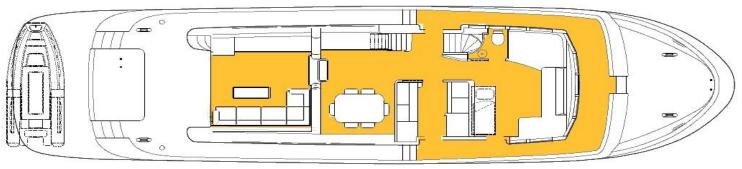
# **Twin suite frontal view**



# **General plans**

PONTE FLY

PONTE DI COPERTA



PONTE INFERIORE

